## datacard

## **INFOGRAPHICS: T.S. VIJAYANANDAN**

## **TRADE WITH NEIGHBOURS**

Lanka, Pakistan, Bhutan, Afghanistan and the Maldives.

Indian exports also follow the same pattern: 83 per

The country's export basket to South Asia is quite

diverse, from engineering products (33 per cent), textile

and textile products (20 per cent), mineral products (14

per cent) and chemicals and allied products (11 per cent).

9.9 per cent to \$7.4 billion in 2016-17. India's exports to

Bangladesh have been posting a healthy growth, climbing

from \$5.14 billion in 2012-13 to \$6.73 billion in 2016-

17. India's importance to Bangladesh as a trading partner

SOURCE: DGCI6S Database

is underscored by the fact that it served as the source

of 14 per cent of that country's imports in the

The total bilateral trade with Bangladesh increased by

cent of the total exports in South Asia were made to

Bangladesh, Nepal and Sri Lanka, with Bangladesh alone

accounting for 35 per cent.

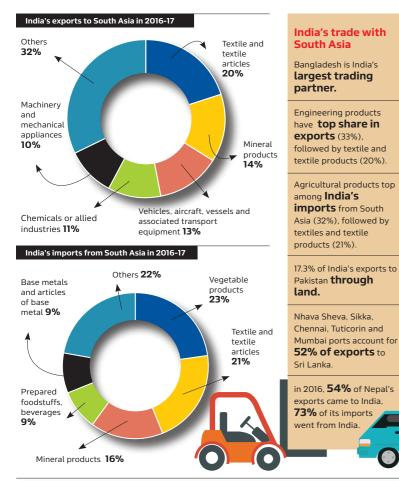
calendar vear 2016.

The contours of India's business ties with its South Asian neighbours are changing and Bangladesh has emerged as its largest trading partner. By Ramesh Chakrapani

> ndia's trade with its seven South Asian neighbours has been undergoing a significant shift in the past five years, the most notable development being the rise of Bangladesh as its largest trading partner.

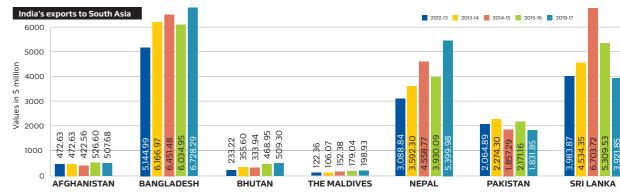
According to an analysis by the Department of Commerce, imports into the country from South Asian nations have not shown any substantial increase from 2012-13 to 2016-17, except in 2014-15 when they rose by 19 per cent, but exports from India have been rising steadily for the most part. India has consistently maintained a substantial trade surplus with South Asia over the period.

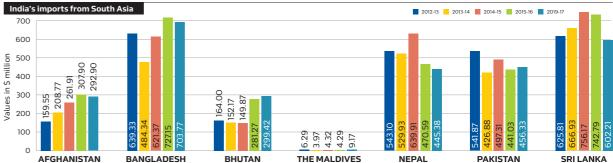
Imports into the country totalled \$2.68 billion in 2012-13 and \$2.81 billion in 2016-17, while exports grew from \$15.11 billion in 2012-13 to \$19.10 billion in 2016-17. As per 2016-17 data, Bangladesh is India's largest trading partner in South Asia, followed by Nepal, Sri

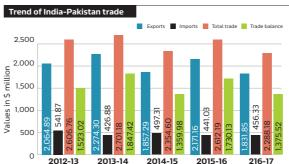


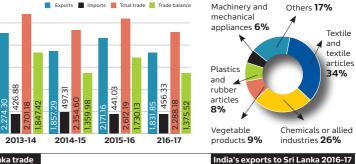
FRONTLINE · JULY 6, 2018

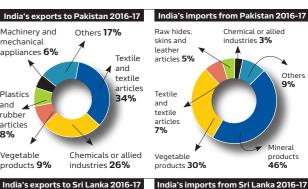
44





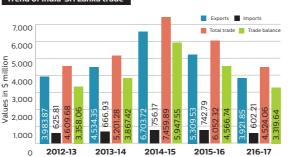






Others 34%

Trend of India-Sri Lanka trade



India's exports to Bangladesh 2016-17



article 9% Machinery and mechanical textiles 2015-16 216-17 appliances 9% India's imports from Bangladesh 2016-17 Textile and textile Base metals and articles of base

metal 8%

products 9%

articles 60%

45

Textile and textile

Mineral

Others **31%** 

Plastics

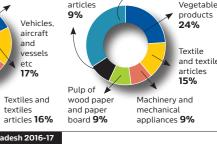
and

rubbei

Mineral

products 18%

etc



Miscellaneous

manufactured

Miscellaneous manufactured articles 3% Prepared foodstuffs and beverages 3% Others 17%